


How to: Share a Spirit social post to your Facebook feed





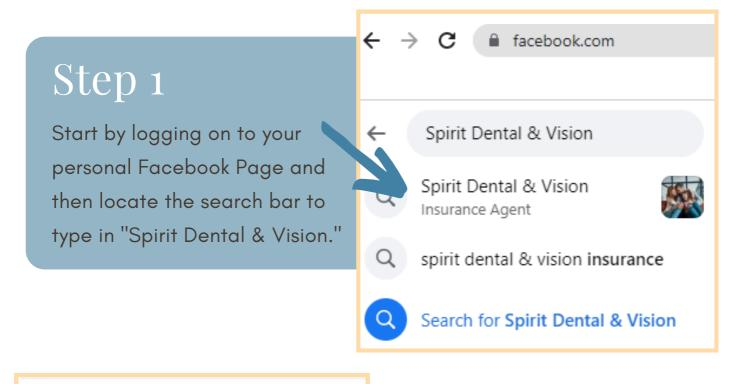
(800) 620–5010, option 4 directbenefits.com/agents

Questions? Email marketing@directbenefits.com and we will reach out!





How to: Share a Spirit social post to your Facebook feed





Step 2

Once you reach our page, find a post you would like to share to your feed.



(800) 620–5010, option 4 directbenefits.com/agents

Questions? Email marketing@directbenefits.com and we will reach out!

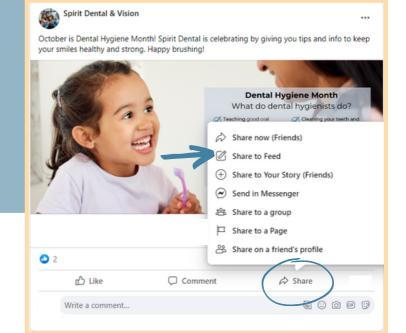


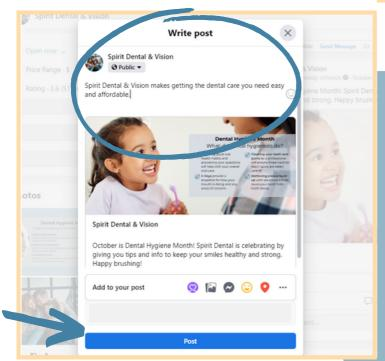


How to: Share a Spirit social post to your Facebook feed

Step 3

Click the "Share" button on the bottom right and then "Share to Feed."





Step 4

You are then able to add our caption to make it your own, or you could share without a caption. Once that's decided, all you have to do now is click "Post!" Boom, done!



(800) 620–5010, option 4 directbenefits.com/agents

Questions? Email marketing@directbenefits.com and we will reach out!